# THE MITTEN UNIT MATH & LITERACY ACTIVIITES




### 20 Activities

Hands On & Interactive

Literacy and Math FUN!

and MORE!





A 5-day plan that allows you to see how you can space out all of the activities that are included. I also share my favorite books for this unit.

#### THE MITTEN STUDENT BOOK

Dive deep into the story by focusing on and writing about the different story elements.






#### KNIT A MITTEN SUBTRACTION

Knit a paper mitten and practice acting out and solving subtraction equations using the characters from the story. This mitten can also be used to practice retelling the story.

#### WHAT CRAWLED IN THE MITTEN WRITING

Get creative and choose something that crawled into the mitten that is different from the story. Write about why it crawled into the mitten and add a pull open mitten to show the drawing.



The mitten is **above** the rabbit




Practice reading and acting out different positional words by placing the mitten in the correct place around the character from the story.

© A Spoonful of Learning

The mitten is **below** the bear

#### SUBTRACTION MATS & PRACTICE

Practice acting out different subtraction equations in different ways. Extra practice is included as well as mats that can be reused.






#### THE MITTEN CHARACTERS VENN DIAGRAM

Compare the characters from two versions of the story, 'The Mitten' by placing them on a mitten shaped Venn diagram.

#### VERTICAL ADDITION FLIP UP

Place the correct vertical addition equation on the sum. Pull down the mitten to show the sum behind it.



#### FAVORITE ANIMAL WRITING

Write about your favorite animal from 'The Mitten'. You can make the writing more challenging by having students write about why it is their favorite animal.

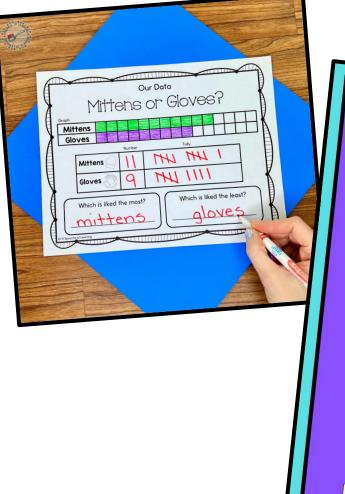
My Favorite Animal From


'The Mitten'

-

#### MITTENS OR GLOVES GRAPH & DATA

Share if you prefer to wear mittens or gloves. Create a class graph and fill in the data to go with the graph.





#### STORY ELEMENTS ANCHOR CHART

Work together as a class to create an anchor chart showing different story elements.



#### TRUE OR FALSE ADDITION FLIP BOOK

Sort different addition equations by whether the sum is true or false.

© A Spoonful of Learning


True

True

False

#### POSITIONAL WORDS READER

Complete the sentence by coloring or writing the positional word that goes with the picture. Both options included.






#### TEXT-TO-SELF CONNECTION

Write about a time that you lost something and then found it. Great way to practice writing and selfto-text connection.

#### ADDITION TRUE OR FALSE SORT

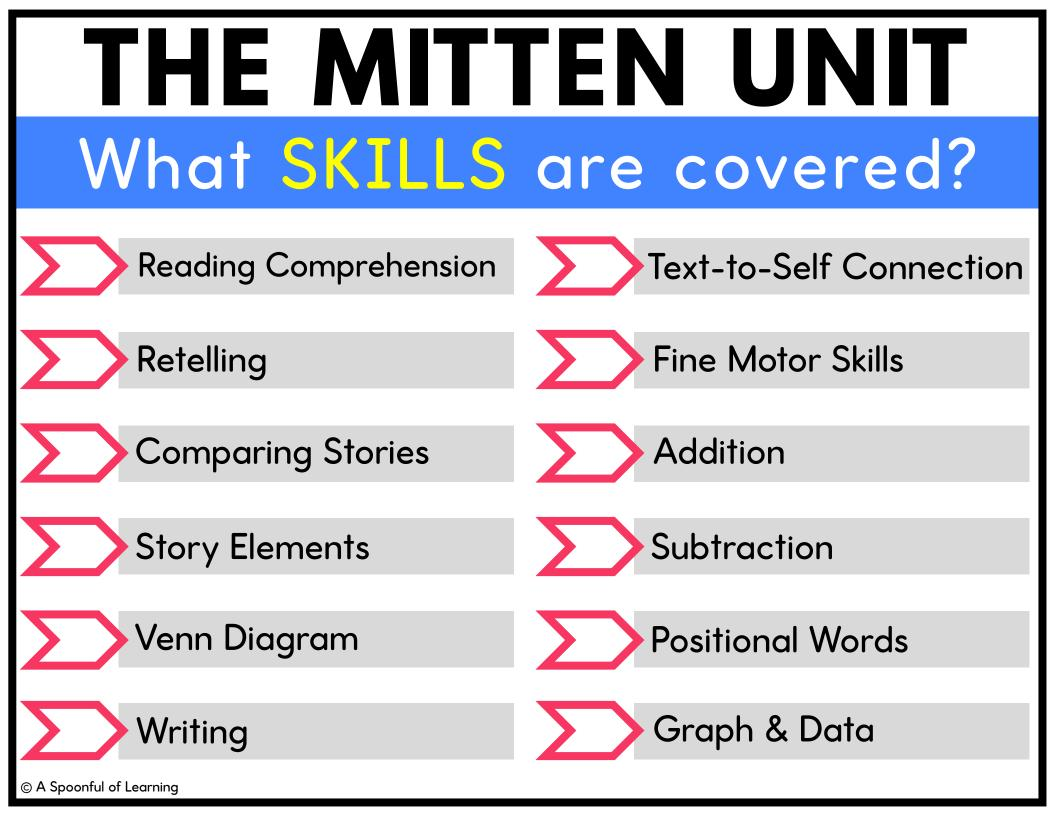
Sort the addition and subtraction equations by whether the sum is true or false.






#### SUBTRACTION CROSS OUT

Solve the subtraction equations by crossing out the pictures to find the answer.



### THE MITTEN UNIT Perfect for...

- Whole Group
- Thematic Unit
- Week Long Plans
- Small Groups
- Centers
- Independent Work



#### TEACHERS REVIEWS

"I am in the middle of this unit and am using EVERYTHING from the unit. The materials are very thorough, creative, and incredibly engaging. Going to use this for years and years.

"This is one of my favorite tpt resources that I've purchased! There are so many wonderful activities. We used it for a week-long book study of "The Mitten." Highly recommend!"

"Fabulously well thought out. We used almost every page of this every year. The activities are engaging, my students learn so much, and there are so many fabulous activities and anchor charts that are hands on and interactive.



### WHY USE THIS MITTEN UNIT?

Provides you with 20 activities as well as a 5-day plan for you to add these activities into your week. The different options included • will allow you to meet your students needs and provide you with plenty of activities to keep students excited for more.



These activities are full of different math, literacy, and writing skills that will provide a ton of quality and effective instruction in an engaging way.

Students will engage with the content being taught, Make 3 connections, develop vecession ,, so skills, and draw from previous experiences and connections, develop vocabulary, comprehension knowledge.