SEPTEMBER (FALL) MATH CENTERS




13 Low Prep Centers

Hands On & Interactive

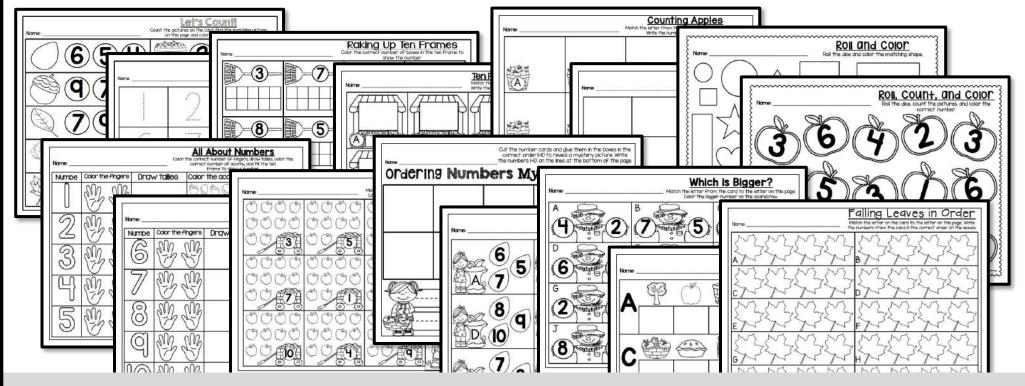
Fine Motor Skills Practice

and MORE!




"I CAN" KID FRIENDLY POSTERS

Included for each center to help guide students during the activity, allow student independence, and following directions independently.




RECORDING SHEETS

Printables to go along with each center activity for student accountability and to show their learning/understanding.

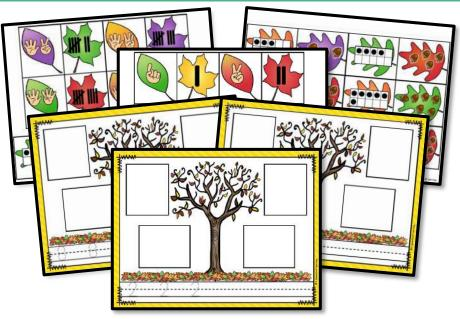


TEN FRAME MYSTERY PICTURE

Match the number to the correct ten frame. A mystery picture will appear when all the numbers match the ten frames.

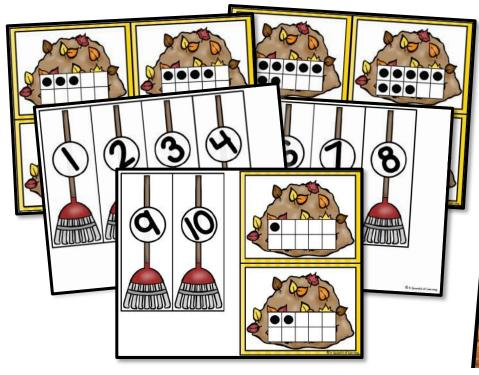







ALL ABOUT NUMBERS

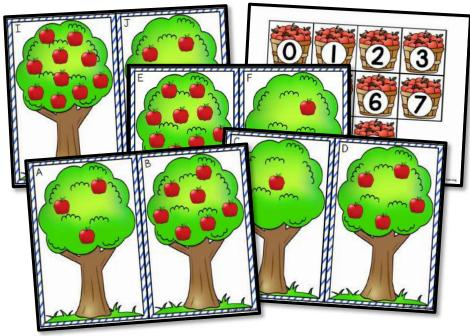
Trace and write the numbers with a dry erase marker (if laminated). Then, show number sense by matching the leaves with the correct number of fingers, tallies, ten frames, and pictures.



TEN FRAMES


Count the dots on the ten frame and match it to the correct number on the rake.






COUNTING


Count the apples on the tree. Match the basket to the tree with the correct number to show how many apples are on the tree.

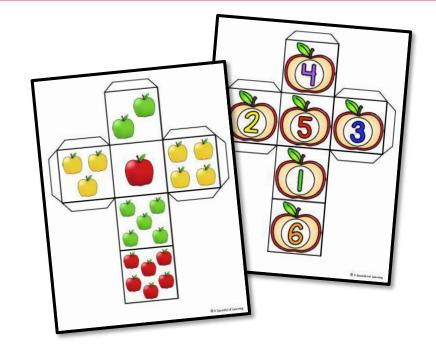




NUMBER ORDER MYSTERY PICTURES


Put the numbers in order from 1-5 and/or 1-10. A mystery picture will appear when all the numbers are in the correct order.







ROLL, MATCH, COLOR

Roll the dice, count the apples, find the number, and color. Play with a friend and see who can roll and color all of their numbers first! *Choose from dice with apples to count or numbers.




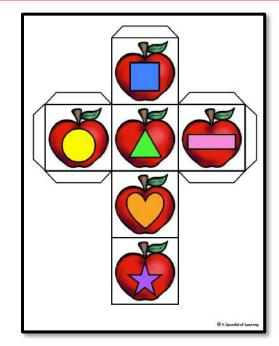





ONE-TO-ONE CORRESPONDENCE

Place the correct number of apples next to the wagon to show the number.





ROLL, MATCH, COLOR Roll the dice, find the matching shape, and color. Play with a friend and see who can roll and color all of their shapes first!



MISSING NUMBER

Count to find the missing number. Place the correct missing number on the blank

space.





COUNT AND CLIP

Count the pictures and place a clothespin on the correct number.








COMPARING Show the numbers on the scarecrow by counting out the correct number of crows. Determine which number is bigger.






ORDER NUMBERS

Place the numbers 1-5 and/or 1-10 in order





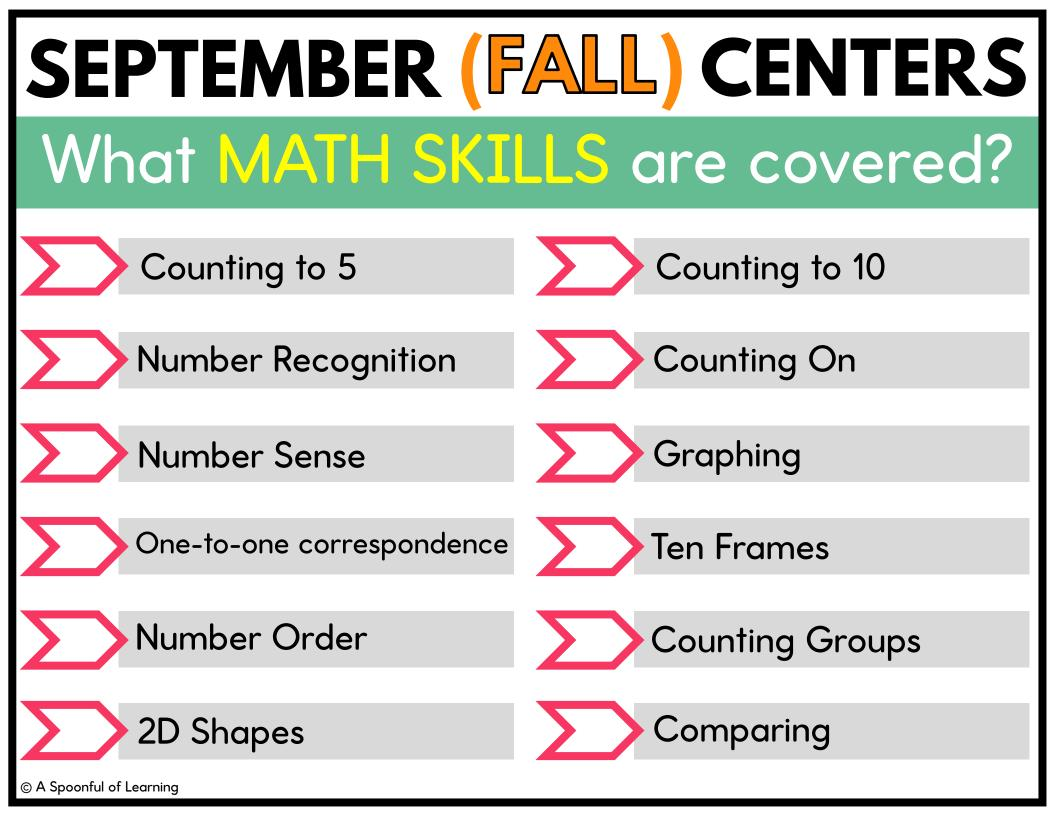
COUNTING ON

Start at the given number and count on using the apple seeds to determine the final number.



MIXED UP COUNTING Count each group of pictures.





SEPTEMBER (FALL) CENTERS Perfect for...

- Centers
- Small Groups
- Intervention
- Morning Tubs
- Early Finishers
- Independent Work



WHY USE SEPTEMBER/ FALL CENTERS?

Provides you with 3 OW prep activities that you can easily add to your day. The different options included will allow you to Meet • YOUR students needs and provide you with plenty of activities to keep students excited for more.

These centers are designed with hands-on, engaging, and fun activities that will make your students feel like they are playing games. With so many skill included, you will feel confident knowing that your students are practicing important skills for this time of year.



The **I Can posters** will allow for student independence which will give you more uninterrupted time to work in small groups or interventions. The recording sheets will quickly allow you to see your students understanding of the activity and skill.